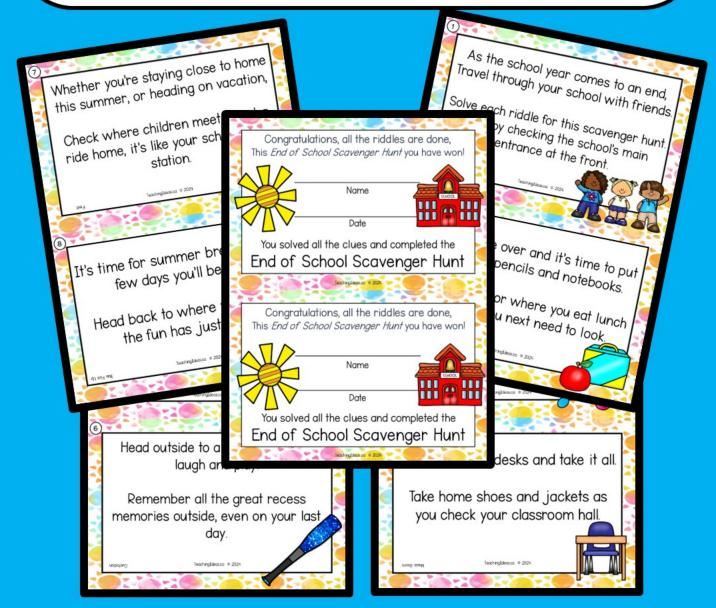

END OF SCHOOL -Around the School-Scavenger Hunt Game



(LICK FOR INSTRUCTIONS ON HOW TO SET UP AND USE THIS SCAVENGER HUNT

Click the Image



<mark>TeachingIdea<mark>s.ca © 2</mark>02</mark>4

TERMS OF USE

Thank you for purchasing! By downloading this resource, you are agreeing that the contents are the property of <u>TeachingIdeas.ca</u> and licensed to you only for personal/classroom use as a single user. I retain the copyright and reserve all rights to this product.

YOU MAY:

- □ Use free and purchased items for your own personal or classroom use for your children/students.
- Reference this product in blog posts, at seminars, professional development, workshops, or other such venues, ONLY if both credit is given to myself as the author, and a link back to my blog at TeachingIdeas.ca.
- □ Purchase licenses at a great discount for other people to use this resource.

YOU MAY NOT:

- Claim this work as your own, alter the files in any way, or remove copyright / watermarks.
- \square Sell the files or combine them into another unit for sale / free.
- Post this document for sale / free elsewhere on the internet (this includes Google Doc links on blogs).
- Making copies of purchased items to share with others is strictly forbidden and is a violation of the TOU / law.

Thank you for abiding by universally accepted codes of professional ethics while using this product. If you encounter an issue with your file, notice an error, or are in any way experiencing a problem, please contact me and I will be more than happy to help sort it out. You can message me at <u>kelly@TeachingIdeas.ca</u>

TeachingIdeas.ca © 2024

Clipart and Fonts Created by



Educlips Clipart



Hidesys-Clipart



A Primary Kind Of Life



Teacher-Karma



Glitter Meets Glue

How to Use the Clue Cards

This scavenger Hunt is described in detail at End of the Year Scavenger Hunt

When setting up your activity follow the steps below:

- I. Print the scavenger hunt cards.
- 2. Cut each page in half to create 2 clues/cards.
- 3. The first card is set somewhere players will easily see it or simply give it to players to start the game.
- 4. Each of the other cards are hidden around the area in a specific location. On the bottom of each card the place the card needs to be hidden is printed (upside down).
- 5. Hide the cards in each location. Make sure all cards are set in a safe place for players and supervise while they do the hunt.
- 6. Choose a prize or treat to place with the final clue.
- 7. Once you are fully set up, players follow the clue written on each page. Once they have a guess where each clue is leading them, they go to the location and look for their next clue.
- 8. Continue through until all the clue cards are found and players are led to the final prize/treat.
- 9. You can print the final certificate several times to give to each player along with their prize or the certificate can be the prize!

As the school year comes to an end, Travel through your school with friends.

Solve each riddle for this scavenger hunt. Start by checking the school's main entrance at the front.

Visible in Room

2

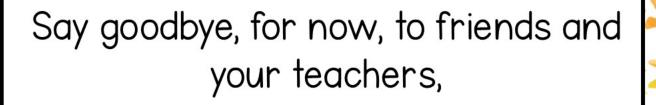
TeachingIdeas.ca © 2024

*

The tests are over and it's time to put away your pencils and notebooks.

The cafeteria, or where you eat lunch is where you next need to look.

Main Entrance



Check the music room where songs and performances have been featured.

rucchroom

(4

TeachingIdeas.ca © 2024

Clean out your desks and take it all.

Take home shoes and jackets as you check your classroom hall.

Music Room

As you finish the year and get your report card,

Find and thank your custodian because you've both worked so hard!

Classroom Hall

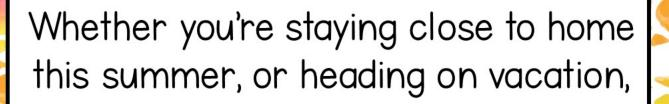
(6)

TeachingIdeas.ca © 2024

Head outside to a field where you laugh and play.

Remember all the great recess memories outside, even on your last day.

Custodian



Check where children meet to get a ride home, it's like your school's bus station.

blai7

(8)

TeachingIdeas.ca © 2024

It's time for summer break and in a few days you'll be done.

Head back to where you started, the fun has just begun.

gus Pick Up

Congratulations, all the riddles are done, This *End of School Scavenger Hunt* you have won!

Name

Date

You solved all the clues and completed the

End of School Scavenger Hunt

TeachingIdeas.ca © 2024

SCHOOL

Congratulations, all the riddles are done, This *End of School Scavenger Hunt* you have won!

Name
Date
Tou solved all the clues and completed the
End of School Scavenger Hunt